Early menarche and blood pressure in adulthood: systematic review and meta-analysis

S. Bubach^{1,2}, C. Loret De Mola³, R. Hardy⁴, J. Dreyfus⁵, A.C. Santos^{6,7}, B.L. Horta²

¹Department of Health Sciences, Federal University of Espírito Santo, São Mateus 29932-540, Brazil

²Postgraduate Programme in Epidemiology, Federal University of Pelotas, Pelotas 96020-220, Brazil

³Department of Nursing, Federal University of Pelotas, Pelotas 96010-610, Brazil

⁴MRC Unit for Lifelong Health and Ageing at UCL, University College London, London WC1B 5JU, UK

⁵School of Public Health, University of Minnesota, Minneapolis, MN 55455, USA

⁶EPI-Unit, Institute of Public Health, University of Porto, Porto 4050-600, Portugal

⁷Department of Clinical Epidemiology, Predictive Medicine and Public Health, University of Porto Medical School, Porto 4200-319, Portugal

*Address correspondence to Susana Bubach, E-mail: sbubach@gmail.com

ABSTRACT

Background It has been reported that early menarche is associated with high blood pressure and hypertension. However, some studies have failed to observe such association. We carried out a systematic review and meta-analysis on the association of early menarche with hypertension and high blood pressure in adulthood.

Methods PUBMED, SciELO, Scopus and LILACS databases were searched. Studies that evaluated the association of early menarche with hypertension or high blood pressure, among women aged 20 years or more were included. Random effects models were used to pool the estimates. Meta-regression was used to evaluate the contribution of different co-variables to heterogeneity.

Results We identified 17 studies with 18 estimates on the association of early menarche with hypertension and high blood pressure. The odds of hypertension/high blood pressure was higher among women with early menarche [pooled (OR):1.25; 95% confidence interval (CI): 1.17-1.34; *P* < 0.001]. In the meta-regression analysis, studies evaluating 1500 subjects or more had a higher pooled OR [1.27; 95%CI (1.19;1.36)] than those with less participants. Although funnel plots showed some asymmetry, Egger tests were not statistically significant. Therefore, it is unlikely that the observed association was to publication bias.

Conclusions Early menarche is associated with hypertension among adult woman.

Keywords blood pressure, hypertension, menarche, meta-analysis, puberty, review

Introduction

Worldwide, the prevalence of early menarche (≤ 11 years) has increased.^{1–7} It has been suggested that early menarche could be associated with a higher risk of obesity⁸ and the development of metabolic cardiovascular risk factors.^{9–12}

For example, Lakshman *et al.*⁹ reported that early menarche was associated with high systolic and diastolic blood pressure and risk of hypertension. Heys *et al.*¹³, evaluated Chinese women aged 50 or more, and also reported that the odds of high blood pressure was higher among women who had early menarche (≤ 12.5 years) [odds ratio (OR): 1.34 (95% confidence interval (CI): 1.09; 1.65)] in comparison to those whose age at menarche was ≥ 14.5 years. Another study, in the UK,¹⁴ also observed among woman aged between 40 and 69 years that early menarche (\leq 11 years) was associated with higher odds of hypertension [OR:1.13 (95% CI: 1.10; 1.16)], in relation to those whose menarche was at 13 years.

However, other studies have failed to observe such association.^{12–15} Previous systematic review on the association

1

s.	Bubach,	Professor	of Public	Health
----	---------	-----------	-----------	--------

C. Loret De Mola, Professor of Epidemiology

- R. Hardy, Professor of Epidemiology
- J. Dreyfus, Research
- A.C. Santos, Professor of Public Health
- B.L. Horta, Professor of Epidemiology

between age at sexual maturation and cardiometabolic risk factors (Prentice; Viner, 2013) reported that there was an increased risk of high blood pressure among those who mature early, but the studies were heterogeneous and some of them assessed men and women. Besides that given the heterogeneity among the studies examining the association of early age at menarche with hypertension and high blood pressure among adult woman, we decided to carry out a systematic review and meta-analysis. Furthermore, we evaluated whether design related characteristics were associated with the heterogeneity among the studies.

Materials and methods

Following the PRISMA (Preferred Reporting Items for Systematic review and Meta-Analysis),¹⁶ two researchers (S.B. and C.L.M.) carried out independent electronic searches on the PUBMED, SciELO, Scopus and LILACS databases covering the entire period of each database (last access on 16 March 2016), with no language restrictions, following the study protocol.

We included studies that assessed the association of early menarche with systolic and/or diastolic blood pressure or hypertension/high blood pressure among women aged 20 years and older. If the study compared more than two groups of age at menarche, the extremes were compared, i.e. the lowest (early) with the highest menarche age category (late), which was the reference category. Studies that analyzed the association in specific groups, such as women with polycystic ovary syndrome, hirsutism, hyperandrogenia,^{17–19} lupus,²⁰ anorexia,²¹ Type 1 diabetes,²² Turner's syndrome,²³ pregnant²⁴ or athletes²⁵ were excluded.

In the literature search, each of the menarche terms (menarche; menstrual; maturation; puberty; menstruation) were combined with the blood pressure terms 'blood pressure', hypertension, hypotension, systolic, diastolic and arterial. In the LILACS database, we used the term 'pressure' instead of 'blood pressure', because the later was not accepted. The databases do not provide universal coverage of the published studies. For this reason, we searched different databases, decreasing the likelihood of missing eligible manuscripts.

After excluding the duplicates, titles and abstracts were perused in order to exclude the clearly irrelevant studies. This process was done by two researchers independently. The remaining full texts were assessed and only those meeting the inclusion criteria were included in the meta-analysis. The selection of studies was carried out, independently, by two researchers. Disagreements were solved by consensus. In addition, we perused the reference lists of the included studies and searched for studies citing the included manuscripts.

Figure 1 shows the study selection flow diagram based on PRISMA¹⁶ recommendations. If the study explored the association between early menarche and blood pressure, but did not report the corresponding measures of association or did not provide the appropriate estimate, we requested the information from the authors. We contacted authors of 13 manuscripts that appeared to have the data required to be included in the meta-analysis: three^{26–28} provided the requested information, one²⁹ did not have access to data for further analysis, one evaluated the same studied population as another study³⁰ included in the review, and others did not return the mail or did not provide data. Therefore, six^{26–29,31,32} were included in this meta-analysis.

Two researchers independently extracted the data from the included studies, using an electronic form. The forms were compared and disagreements were solved by consensus. Study quality was not assessed. But, we extracted information on the following methodological characteristics that could be source of heterogeneity among the studies³³: year of publication, sample size, country of data collection, study design, type of population studied (e.g. population-base, hospital or professional category), early and late menarche age categories, source of information on menarche age, age at assessment of blood pressure, length of recall of information on age at menarche, losses to follow-up, control for confounding, blood pressure measurement (e.g. techniques and methods of measurement, type of equipment), definition of hypertension and effect measures.

Separate analyses were performed for the studies that reported the mean difference in systolic or diastolic blood pressure and for those that reported the OR for hypertension (or high blood pressure, at least >130/85 mmHg), comparing women who presented early menarche with those having menarche at an older age. Initially, studies were combined using fixed effects models and heterogeneity was assessed using Q test and I^2 . If the Q test was statistically significant or I^2 was >50%, estimates were pooled using random effects models.³⁴ Meta-regression was used to assess the contribution of co-variables (sample size, study design, early and later menarche age categories, adjustment for confounders) to the heterogeneity among the studies. The percentage of the variance of the heterogeneity that was explained by the covariables was estimated. If the inclusion of the co-variable increased the heterogeneity, the estimate on the change in the measure of heterogeneity was truncated to zero. Funnel plot and Egger test were employed to investigate the possibility of publication bias. The analyses were carried out using the software Stata[®] version 12.1 for Windows.

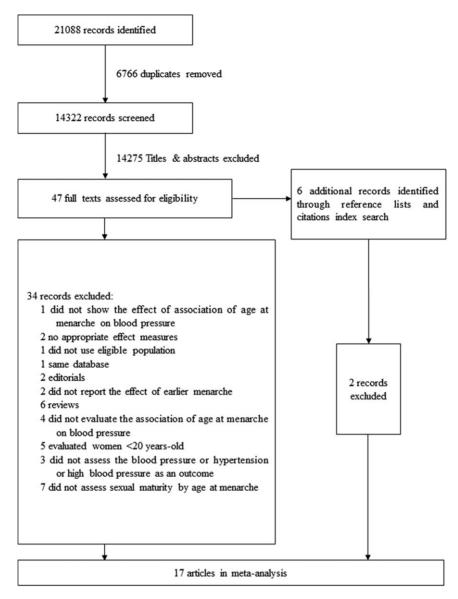


Fig. 1 Age at menarche and blood pressure flow diagram.

Results

We identified 21 088 records and, after duplicates were excluded, 14 322 titles and abstracts were evaluated. Of these, 47 texts were selected for full-text reading and 13 manuscripts were included in our review. Additionally, we included four of six papers, which were identified in the search of reference lists and studies citing the manuscripts identified in the electronic search. Therefore, 17 studies^{9,12–15,26–32,35–39} were include in the meta-analysis. Figure 1 shows the study selection flow chart.

Table 1 presents the main characteristics of the included studies. Two were published before 2007, 11 were carried out in high income countries, 11 were cohort studies, and one was a birth cohort. Thirteen studies defined early menarche as age ≤ 11 years.

The length of recall of age at menarche was heterogeneous, ranging from <1 year to over 40 years. Eight studies adjusted the estimates for confounding factors.

Figure 2 shows that in 13 of 17 studies, early menarche increased the odds of hypertension, and 4 of these 13 studies had CIs that included the reference. In the pooled analysis, early menarche increased the odds of hypertension/high arterial pressure [pooled random effects OR: 1.25 (95% CI: 1.17–1.34; P < 0.001)]. Heterogeneity was high (l^2 84.6%).

For systolic and diastolic blood pressure, the heterogeneity was also high and the pooled random mean difference

Table 1 Summary of studies included in meta-analyses

First author/year	Sample	Study design	Origin	Age of	Menarche		Adjustment	HTN definition	
				assessment	Early	Late			
- Cui, 2006 Hardy, 2006 ^c		Cohort Cohort	Japan England	40–79 53	≤13 ≤12ª	≥17 ≥13ª	No Childhood and adult SES, BW, BMI at 7 years, MES at 53 years	History of HTN BP \geq 130/85 mmHg	
Heys, 2007	7108	Cohort	China	50–94		14.58 ^b ≥14.5	BMI and height at 7 years Age, EDU, PREG	 BP ≥ 130/85 mmHg or treatment of previously diagnosed HTN	
Kivimäki, 2008	794	Cohort	Finland	30–39	≤11.9	≥14	No		
Santos, 2008		Cross-sectional		40 or more		≥12	Age, MS, EDU, OC, SES, TPA, AC, SS	BP > 130/80 mmHg	
He, 2009	101 415 100 547	Cohort	USA	30–55 24–44	≤12	≥15	No No	History of HTN History of HTN	
Lakshman, 2009	15 807	Cohort	England	40–80	08–11	15–18	Age, EDU, OC, OCU, HRT, parity	Medication use	
Mendoza, 2010	1975	Cross-sectional	Spain	45–78	<11	≥11	No	Medication use	
Stöckl, 2011	1536	Cross-sectional	Germany	32–81	<12	>15	No	Diagnostic of HTN, medication use or BP > 140/90 mmHg	
Akter, 2012	1423	Cross-sectional	India	29–56	<12	>13	Age, EDU, MS, TP, OCU, PREG	Diagnostic of HTN, medication use or BP \geq 130/85 mmHg	
Mueller, 2012	34 022	Cohort	Singapure	45–74	≤12	≥17	No	Ever had/being physician report for high BP	
Glueck, 2013	268	Longitudinal	USA	30–46	≤10	≥16	No	$BP \ge 130/85 \text{ mmHg or}$ medication use prescribed by a physician	
Dreyfus, 2015	1791	Cohort	USA	42–59	<12	≥14 ^a	Age, race, PHDM, OCU, SS, PAL, AC, EDU, HTN	BP \geq 130/85 mmHg or medication use	
						≥12 ^b	medications	-	
Canoy, 2015	1 217 840	Cohort	England	50–64	≤10	≥17	No	Ever had/being treated for HTN	
Cao, 2015	1625	Longitudinal	China	54–65	<12	≥12	Age	BP≥140/90 mmHg	
Day, 2015	152 959	Cohort	England	40–69	08–11	13	BW, age, age ²	Ever had/being physician report for HTN	
Lim, 2016	4463	Cross-sectional	Korea	28–45	<12	≥16	No	BP \geq 130/85 mmHg or medication use	

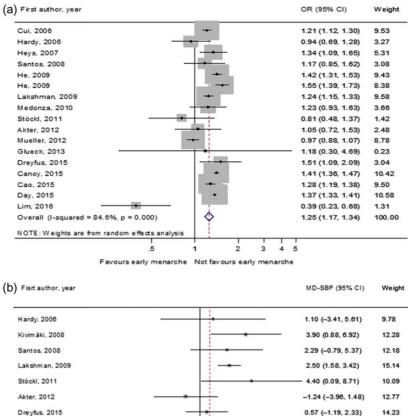
^aHypertension/high blood pressure; ^bSystolic and diastolic blood pressure; ^cBirth cohort.

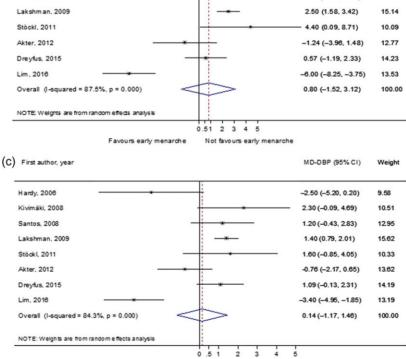
AC, alcohol consumption; BP, blood pressure; BW, birth weight; EDU, education level; HRT, hormone replacement therapy use; HTN, hypertension; OC, occupation; OCU, oral contraceptive use; MES at 53 years: menopausal status at 53 years; MS, marital status; PAL, physical active level; PHDM, parental history of diabetes; PREG, number of pregnancies; SS, smoking status; TP, use of tobacco products TPA, total physical active.

was 0.80 mmHg (95% CI: -1.52-3.12; P = 0.50) (I^2 87.5%) and 0.14 mmHg (95% CI: -1.17-1.46; P = 0.83) (I^2 84.3%) between early and later menarche categories, for systolic and diastolic blood pressure, respectively (Fig. 2).

Table 2 shows that those studies whose sample size was ≥ 1500 reported a higher effect measure than those with

smaller samples, but the difference between the categories was not statistically significant. This variable explained 15.5% of the heterogeneity among studies. Study design explained 19.4% of the heterogeneity and the cohort studies reported higher odds of hypertension than the cross-sectional ones with a statistically significant difference [pooled random





Favours early menarche Not favours early menarche

Fig. 2 (a) Random effects meta-analysis of OR in studies that evaluating hypertension and age at menarche categorical. (b) Random effects meta-analysis of mean difference in studies that evaluated continuous systolic blood pressure and age at menarche categorical. (c) Random effects meta-analysis of mean difference in studies that evaluating continuous diastolic blood pressure and age at menarche categorical.

effects OR: 1.29 (95% CI: 1.21–1.38; P < 0.001) I^2 86.0%]. Those studies that considered an age at menarche ≤ 11 as early menarche, reported higher odds for hypertension/high blood pressure, compared to those that considered menarche at an age ≤ 13 as early menarche. Early menarche categorization explained 39.7% of the heterogeneity among the studies.

Factors ^a	Hypertension			Syst	Systolic blood pressure			Diastolic blood pressure		
	Ν	OR (95% CI)	R ² (%)	Ν	Mean difference (95% Cl)	R ² (%)	Ν	Mean difference (95% Cl)	R ² (%)	
Sample size										
<1500	4	1.05 (0.87; 1.27)	15.5	4	1.48 (-0.92; 3.88)	0	4	0.12 (-1.65; 1.90)	0	
≥1500	13	1.27 (1.19; 1.36)		4	0.22 (-3.63; 4.07)		4	0.17 (–1.93; 2.25)		
Study design										
Cohort	12	1.29 (1.21; 1.38)	19.4	4	2.03 (0.70; 3.36)	7.64	4	0.91 (-0.31; 2.13)	0	
Cross-sectional	5	0.91 (0.65; 1.28)		4	-0.34 (-4.89; 4.20)		4	-0.43 (-2.64; 1.78)		
Early age at menarc	he, yea	irs								
≤11	13	1.33 (1.25; 1.41)	39.7	6	0.29 (-2.50; 3.07)	0	6	0.18 (-1.28; 1.63)	0	
≤13	4	1.11 (0.95; 1.31)		2	3.02 (0.47; 5.57)		2	-0.06 (-4.76; 4.65)		
Menarche at older a	age cate	egory, years								
≥12	6	1.27 (1.17; 1.38)	0	2	0.45 (-3.01; 3.91)	0	2	0.18 (-1.74; 2.10)	0	
≥14	11	1.24 (1.12; 1.38)		6	0.93 (-2.00; 3.86)		6	0.12 (-1.62; 1.85)		
Adjustment for con-	founde	rs								
Yes	8	1.28 (1.20; 1.37)	0	4	1.37 (-0.03; 2.76)	0	4	0.61 (-0.78; 2.00)	0	
No	9	1.20 (1.05; 1.37)		4	-0.21 (-4.54; 4.11)		4	-0.16 (-2.52; 2.20)		

Table 2 Univariate meta-regression and pooled OR of hypertension and mean differences of continuous systolic and diastolic blood pressure comparing women presenting early and late menarche, in subgroups at methodological factors

^aThe reference category is a second in each factor.

 R^2 (%), % heterogeneity explained; N, number of studies. Mean difference expressed in mmHg.

The pooled random effect OR was higher among those studies that adjusted the estimates for confounding variables [pooled random effects OR: 1.28 (95% CI: 1.20–1.37; P < 0.001) I^2 55.9%].

When the analysis was restricted to those studies that defined early menarche as age ≤ 11 years old, with cohort design, and sample size ≥ 1500 , the pooled effect for systolic blood pressure was 1.69 mmHg (95% CI: -0.18; 3.56; P = 0.077) and 1.34 mmHg (95% CI: 0.80; 1.88; P < 0.001) for diastolic blood pressure.

Supplementary Figures 1–3 shows that there was some asymmetry in the funnel plots, but the Egger tests were not statistically significant [hypertension/high blood pressure – P = 0.05; systolic blood pressure – P = 0.561; diastolic blood pressure – P = 0.302].

Discussion

Main finding of this study

Early menarche was associated with a higher odds of hypertension in adulthood. Systolic and diastolic blood pressure levels were also higher among women who presented early menarche, but the CIs included the reference. Therefore, the higher mean systolic and diastolic blood pressure among women who presented early menarche may have been due to chance. Heterogeneity among studies was high and it was observed that part of this heterogeneity derived from differences among the studies regarding sample size, study design, and categorization of age at menarche.

What is already known on this topic

It has been reported an inverse association between age at menarche and blood pressure/prevalence of hypertension.^{9,13,32,40}

Heys *et al.*¹³ observed an increase in the OR for high blood pressure in women with early menarche (<12.5 years), compared to those with late menarche (\geq 14 years) (OR: 1.11; 95% CI: 1.09–1.65), even after adjusting for age, schooling and parity.

Other study⁹ also found a tendency to increase the prevalence of hypertension with a reduction in the age of menarche.

A previously published systematic review⁸ observed that six studies reported that early sexual maturation was associated with an increased risk of high blood pressure among men and women.

What this study adds

Those that defined early age at menarche as ≤ 11 -yearold^{9,12,14,15,26,27,29–31,35–37} reported a stronger association than the ones that used higher ages as cut-off point. Such specificity in the association suggests that early menarche is associated with high blood pressure.

One explanation for the association between early menarche and hypertension could be that early menarche is associated with a higher risk of obesity⁴¹ and adiposity in adulthood.^{42,43} In turn, obesity is associated with higher blood pressure levels.^{44–47} Hence, the association observed in the present review might be mediated by body composition in adulthood. However, none of the studies included in this meta-analysis estimated the indirect effect of body composition in the association between early menarche and hypertension.

Besides adiposity, other mechanisms may explain this association. One such mechanism is the speed of maturational development, because blood pressure during puberty increases mainly due to the peak of growth,⁴⁸ which is higher among women who mature early, possibly having longterm effects on blood pressure.⁴⁰ Moreover, early exposure to high levels of estrogen due to early menarche can increase the risk of developing hypertension. Evidence suggests that blood pressure tends to increase in situations where serum levels of estrogen are higher, such as in the third trimester of pregnancy, the use of oral contraceptive or estrogenbased hormone replacement therapy.⁴⁹

On the other hand, we did not to observe an association of early menarche with systolic and diastolic blood pressure. We only observed an association between early age at menarche and hypertension. This finding could be due to an effect of age at menarche only at the extremes of the blood pressure distribution, having no impact on the distribution of the variable. Besides the smaller number of studies assessing mean pressure, most of the studies identified (seven out of eight) in this meta-analysis did not adjust the estimates for anti-hypertensive medication use or exclude from the analysis women who took such medication, which may have underestimated the associations. Therefore, further studies on this subject should control the estimates for medication use or exclude women taking anti-hypertensive medications.

In addition, certain methodological characteristics may have underestimated the association. When the analysis was restricted to those studies that defined early menarche as age ≤ 11 years, with cohort design, and sample size ≥ 1500 , the pooled effect was larger pooled effect – systolic blood pressure: 1.69 mmHg [(95% CI: -0.18; 3.56) I^2 72.3%, P: 0.08].; pooled effect – diastolic blood pressure: 1.34 mmHg [(95% CI: 0.80; 1.88) I^2 0%, P < 0.001], suggesting that the heterogeneity in definition of early menarche may have underestimated the association. Furthermore, the stronger association among those studies that used a more strict definition of early menarche reinforces the evidence that early menarche may be associated with higher systolic blood pressure. Because the CI included the nullity, we cannot exclude that this association was due to chance.

In spite of a certain asymmetry in funnel plot, we believe that the observed association between early menarche and hypertension was not due to publication bias. The magnitude of the association was similar among the studies that assessed over 1500 women and <1500 women, which is the opposite of what would be expected if such bias was present.⁵⁰

The definition of hypertension varied among the studies, but the observed association was not due to this heterogeneity in the definition of hypertension. Even among those studies that used the most recent criteria to define hypertension, ⁵¹ early menarche was associated with a higher odds of hypertension [1.31 (95% CI: 1.20; 1.43) I^2 64.4%, P: 0.038].

In this systematic review and meta-analysis, we observed an association between early menarche and risk of hypertension. Evidence indicates that the body composition of adulthood is an important mediator of this association.^{14,28} Therefore, suggesting that by blocking the development of obesity, the mechanism of action of early menarche will be blocked. Consequently, this is further evidence on the public health importance of combating obesity.

Limitations of this study

The exclusion of six studies (Supplementary Table 1) that did not report quantitative data on the association of early menarche with hypertension or mean blood pressure could have biased the pooled effect away from the null, if the excluded studies did not find statistically significant associations. On the other hand, four of these studies reported that early age at menarche was associated with a high risk of hypertension or blood pressure. And, if these studies had been included in this review the pooled effect would be higher with a lower *P*-value. Therefore, the observed associations were not due to the exclusion of potentially eligible studies. Furthermore, late menarche was not evaluated in this review, although some papers have found that it is also associated with poor health outcomes.^{26,31}

Conclusion

In conclusion, besides the high heterogeneity among studies, the present review and meta-analysis suggests that early menarche is associated with hypertension among adult women.

Supplementary data

Supplementary data are available at the *Journal of Public Health* online.

Acknowledgement

We would like to thank MRC National Survey of Health and Development, UCL.

Authors' contributions

S.B.: conception and design of the study, acquisition of data, analysis and interpretation data, drafting the article, final approval of the version to be submitted; C.L.M.: acquisition of data, analysis and interpretation data, revising it critically for important intellectual content, final approval of the version to be submitted; R.H., J.D., A.C.S.: acquisition of data, revising it critically for important intellectual content, final approval of the version to be submitted; B.L.H.: conception and design of the study, analysis and interpretation data, drafting the article, revising it critically for important intellectual content, final approval of the version to be submitted.

References

- Duarte MSF. Physical maturation: a review with special reference to Brazilian children. *Cad Saúde Pública* 1993;9(Suppl. 1):S71–84.
- 2 Keiser-Schrama SMPFM, Mul D. Trends in pubertal development in Europe. *Hum Reprod Update* 2001;**7**:287–91.
- 3 Hwang JY, Shin C, Frongillo EA, Shin KR, Jo I. Secular trend in age at menarche for South Korean women born between 1920 and 1986: the Ansan study. *Ann Hum Biol* 2003;**30**:434–42.
- 4 Malina RM, Reyes REP, Tan SK, Buschang PH, Little BB, Koziel S. Secular change in height, sitting height and leg length in rural Oaxaca southern Mexico: 1968–2000. *Ann Hum Biol* 2004;**31**:615–33.
- 5 MacDowell MA, Brody DJ, Hughes JP. Has age at menarche changed? Results from the national health and nutrition examination survey (NHANES) 1999–2004. J Adolesc Health 2007;40:227–31.
- 6 Harris MA, Prior JC, Koehoorn M. Age at menarche in the Canadian population: secular trends and relationship to adulthood BMI. J Adolesc Health 2008;43:548–54.
- 7 Belachew T, Hadley C, Lindstrom D, Getachew Y, Duchateau L, Kolsteren P. Food insecurity and age at menarche among adolescent girls in Jimma zone southwest Ethiopia: a longitudinal study. RB& E 2011;9:125.
- 8 Prentice P, Viner RM. Pubertal timing and adult obesity and cardiometabolic risk in women and men: a systematic review and metaanalysis. *Int J Obes* 2013;37:1036–43.
- 9 Lakshman R, Forouhi NG, Sharp SJ et al. Early age at menarche associated with cardiovascular disease and mortality. J Clin Endocrinol Metab 2009;94:4953–60.
- 10 Ong KK, Elks CE, Wills AK et al. Associations between the pubertal timing-related variant in LIN28B and BMI vary across the life course. J Clin Endocrinol Metab 2011;96:E125–129.
- 11 Mueller NT, Duncan BB, Barreto SM et al. Earlier age at menarche is associated with higher diabetes risk and cardiometabolic disease

risk factors in Brazilian adults: Brazilian longitudinal study of adult health (ELSA-Brasil). *Cardiovas Diabetol* 2014;**13**:1–8.

- 12 Lim SW, Ahn JH, Lee JA, Kim DH, Seo J, Lim JS. Early menarche is associated with metabolic syndrome and insulin resistance in premenopausal Korean women. *Eur J Pediatr* 2016;175:97–104.
- 13 Heys M, Schooling M, Jiang C et al. Age of menarche and the metabolic syndrome in China. Epidemiology 2007;18:740–6.
- 14 Day FR, Elks CE, Murray A, Ong KK, Perry JRB. Puberty timing associated with diabetes, cardiovascular disease and also diverse health outcomes in men and women: the UK Biobank study. *Scientific Reports* 2015;5:1–12.
- 15 Akter S, Jesmin S, Islam M *et al.* Association of age at menarche with metabolic syndrome and its components in rural Bangladeshi women. *Nutr metab* 2012;9:1–7.
- 16 Liberati A, Altman DG, Tetzlaff J et al. The PRISMA statement for reporting systematic reviews and meta-analyses of studies that evaluate healthcare interventions: explanation and elaboration. PLoS Med 2009;6:e1000100.
- 17 Rotterdam ESHRE/ASRM-Sponsored PCOS consensus workshop group. Revised 2003 consensus on diagnostic criteria and long-term health risks related to polycystic ovary syndrome (PCOS). *Fertil Steril* 2004;81:19–25.
- 18 Norman RJ, Dewailly D, Legro RS, Hickey TE. Polycystic ovary syndrome. *Lancet* 2007;**370**:685–97.
- 19 Azevedo MF, Costa EC, Oliveira AIN et al. Níveis pressóricos elevados em mulheres com síndrome dos ovários policísticos: prevalência e fatores de risco associados. Rev Bras Ginecol Obstet 2011;33:31–6.
- 20 Selzer F, Sutton-Tyrrell K, Fitzgerald S, Tracy R, Kuller L, Manzi S. Vascular stiffness in women with systemic lupus erythematosus. *Hypertension* 2001;**37**:1075–82.
- 21 Soliman A, De Sanctis V, Elalaily R. Nutrition and pubertal development. *Indian J Endocrinol Metab* 2014;18:S39–47.
- 22 Schweiger B, Klingensmith GJ, Snell-Bergeon JK. Menarchal timing in type 1 diabetes through the last 4 decades. *Diabetes care* 2010;33: 2521–3.
- 23 De Groote K, Demulier L, De Backer J et al. Arterial hypertension in Turner syndrome: a review of the literature and a practical approach for diagnosis and treatment. J Hypertens 2015;33:1342–51.
- 24 Rebelo F, Farias DR, Mendes RH, Schlüssel MM, Kac G. Blood pressure variation throughout pregnancy according to early gestational BMI: a Brazilian cohort. *Arg Bras Cardiol* 2015;**104**:284–91.
- 25 Georgopoulos NA, Roupas ND, Theodoropoulou A, Tsekouras A, Vagenakis AG, Markou KB. The influence of intensive physical training on growth and pubertal development in athletes. *Ann N Y Acad Sci* 2010;**1205**:39–44.
- 26 Hardy R, Kuh D, Whincup PH, Wadsworth MEJ. Age at puberty and adult blood pressure and body size in a British birth cohort study. J Hypertens 2006;24:59–66.
- 27 Santos AC, Ebrahim S, Barros H. Gender, socio-economic status and metabolic syndrome in middle-aged and old adults. *BMC Public Health* 2008;8:62.
- 28 Dreyfus JG, Lutsey PL, Huxley R et al. Age at menarche and risk of type 2 diabetes among African-American and white women in the

atherosclerosis risk in communities (ARIC) study. *Diabetologia* 2012; 55:2371–80.

- 29 Mendoza N, Galliano D, Salamanca A et al. Lowering the age at menarche and risk of early menarche in a population of Spanish postmenopausal women during the past two decades. *Menopause Int* 2010;**16**:111–4.
- 30 He C, Zhang C, Hunter DJ et al. Age at menarche and risk of type 2 diabetes: results from 2 large prospective cohort studies. Am J Epidemiol 2010;171:334–44.
- 31 Glueck CJ, Morrison JA, Wang P, Woo JG. Early and late menarche are associated with oligomenorrhea and predict metabolic syndrome 26 years later. *Metabolism* 2013;62:1597–1606.
- 32 Kivimäki M, Lawlor DA, Smith GDL et al. Association of age at menarche with cardiovascular risk factors, vascular structure, and function in adulthood: the cardiovascular risk in young Finns study. *Am J Clin Nutr* 2008;87:1876–82.
- 33 Horta BL, Kramer MS, Platt RW. Maternal smoking and the risk of early weaning: a meta-analysis. *Am J Public Health* 2001;91:304–7.
- 34 Higgins JP, Thompson SG. Quantifying heterogeneity in a metaanalysis. Stat Med 2002;21:1539–58.
- 35 Stöckl D, Meisinger C, Peters A *et al.* Age at menarche and its association with the metabolic syndrome and its components: results from the KORA F4 study. *PLos ONE* 2011;6:e26076.
- 36 Canoy D, Beral V, Balkwill A *et al.* Age at menarche and risks of coronary heart and other vascular diseases in a large UK Cohort. *Circulation* 2015;131:237–44.
- 37 Cao X, Zhou J, Yuan H, Chen Z. Cumulative effect of reproductive factors on ideal cardiovascular health in postmenopausal women: a cross-sectional study in central south China. *BMC Cardiovasc Disord* 2015;**15**:176–82.
- 38 Cui R, Iso H, Toyoshima H et al. Relationships of age at menarche and menopause, and reproductive year with mortality from cardiovascular disease in Japanese postmenopausal women: the JACC study. J Epidemiol 2006;16:177–84.
- 39 Mueller NT, Odegaard AO, Gross MD, Koh WP, Yuan JM, Pereira MA. Age at Menarche and Cardiovascular Disease Mortality in Singaporean Chinese Women: The Singapore Chinese Health Study. Ann Epidemiol 2012;22:717–22.

- 40 Remsberg KE, Demerath EW, Schubert CM, Chumlea WC, Sun SS, Siervogel RM. Early menarche and the development of cardio-vascular disease risk factors in adolescent girls: the Fels longitudinal study. J Clin Endocrinol Metab 2005;90:2718–24.
- 41 Trikudanathan S, Pedley A, Massaro JM *et al.* Association of female reproductive factors with body composition: the Framingham heart study. *J Clin Endocrinol Metab* 2013;98:236–44.
- 42 Feng Y, Hong X, Wilker E *et al.* Effects of age at menarche, reproductive years, and menopause on metabolic risk factors for cardiovascular diseases. *Atherosclerosis* 2008;**196**:590–7.
- 43 Chen L, Zhang C, Yeunget E *et al.* Age at menarche and metabolic markers for type 2 diabetes in premenopausal women: the biocycle study. *J Clin Endocrinol Metab* 2011;96:E1007–1012.
- 44 Kannel WB, Brand N, Skinner JJ, Dawber TR, McNamara PM. The relation of adiposity to blood pressure and development of hypertension: the Framingham study. *Ann Intern Med* 1967;67:48–59.
- 45 Guo S, Chi E, Wisemandle W, Chumlea WMC, Roche AF, Siervogel RM. Serial changes in blood pressure from childhood into young adulthood for females in relation to body mass index and maturational age. *Am J Hum Biol* 1998;10:589–98.
- 46 Lawlor DA, Benfield L, Logue J et al. Association between general and central adiposity in childhood, and change in these, with cardiovascular risk factors in adolescence: prospective cohort study. BMJ 2010;341:c6224.
- 47 Chen X, Du H, Zhang J *et al.* Adiposity and blood pressure among 55 000 relatively lean rural adults in southwest of China. *J Hum Hypertens* 2015;**29**:522–9.
- 48 Shankar RR, Eckert GJ, Saha C, Tu W, Pratt JH. The change in blood pressure during pubertal growth. J Clin Endocrinol Metab 2005; 90:163–7.
- 49 Dubey RK, Oparil S, Imthurn B, Jackson EK. Sex hormones and hypertension. *Cardiovasc Res* 2002;53:688–708.
- 50 Egger M, Smith GD, Schneider M, Minder C. Bias in meta-analysis detected by a simple, graphical test. *BMJ* 1997;**315**:629–40.
- 51 Abel N, Contino K, Jain N et al. Eighth joint National committee (JNC8) guidelines and the outpatient management of hypertension in the African-American population. N Am J Med Sci 2015;7: 438–45.